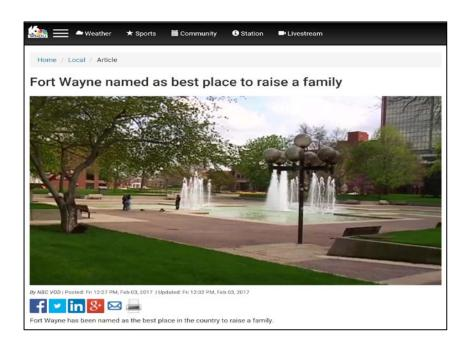


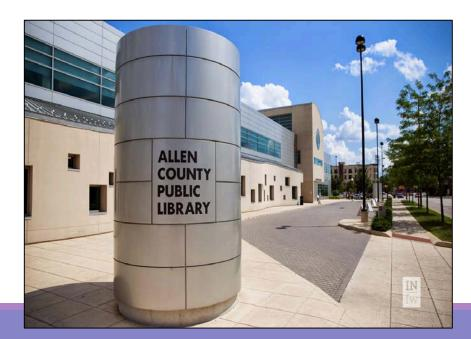
## Infant Mortality in Allen County

SARAH E. GIAQUINTA, MD, MPH(C)

THE ST. JOSEPH COMMUNITY HEALTH FOUNDATION









# Infant Mortality Rates by State, 2015 CDC Death Rates<sup>1</sup>

#### Infant Mortality



Indiana: 7.3

46806-Zip Code: **14.3** 

46806-Zip Code (Black IMR): **22** 

46805-Zip Code: 11.4

46805-Zip Code (Black IMR)- 26.5

#### Infant Mortality Data

Zip Code	County	Births	Deaths	IMR	White IMR	Black IMR
46312	Lake	2,479	41	16.5	12.8*	25.2
46953	Grant	1,392	20	14.4	14.9*	**
<mark>46806</mark>	<mark>Allen</mark>	<mark>2,372</mark>	<mark>34</mark>	<mark>14.3</mark>	<mark>9.0*</mark>	<mark>21.9</mark>
46324	Lake	1,478	21	14.2	17.0*	16.5*
46226	Marion	3,488	49	14.1	7.0*	16.9
46229	Marion	1,997	27	13.5	7.3*	16.1*
46218	Marion	2,498	33	13.2	**	15.9
47302	Delaware	1,858	24	12.9	12.9	**
46205	Marion	2,404	28	11.7	9.2*	13.7*
<mark>46805</mark>	<mark>Allen</mark>	<mark>1,765</mark>	<mark>20</mark>	<mark>11.4</mark>	<mark>9.8*</mark>	<mark>26.5*</mark>

#### Infant Mortality Contributing Factors

- 1. Smoking
- 2. Alcohol Use
- 3. Drug Use
- 4. Low Breastfeeding Rates
- 5. Birth Spacing
- 6. Unsafe Sleep Practices
- 7. Socioeconomic Status
- 8. Access to Healthcare

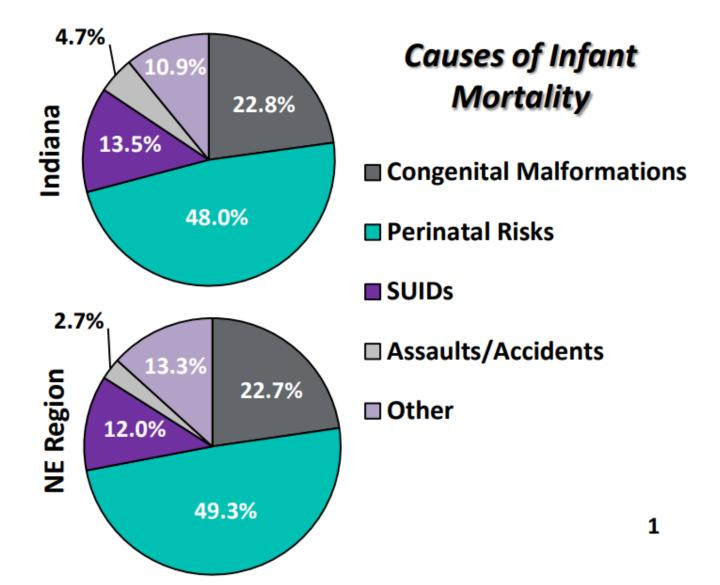






#### Northeast Indiana Causes of Death

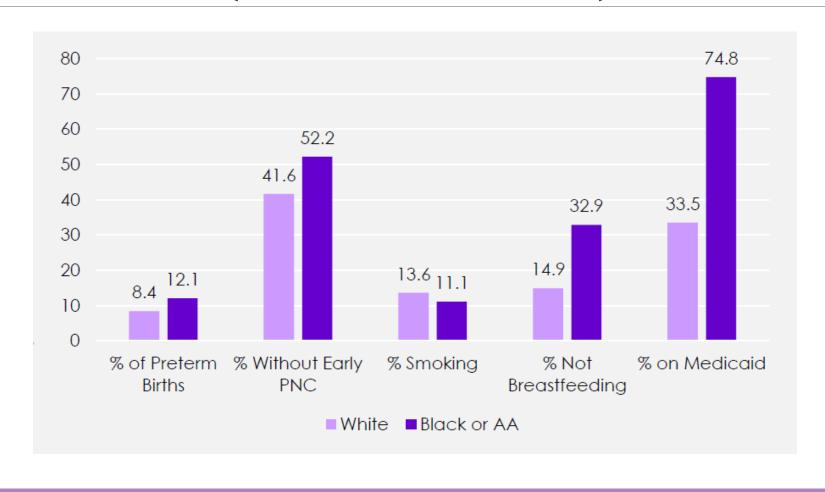




#### Perinatal Risk Factor Data- Allen County

- 9.8% of women reported smoking during pregnancy
- 43.7% of women did not receive prenatal care in the first trimester
- 43.3% of all births were to unmarried parents
- 17.3% of mothers were not breastfeeding at hospital discharge
- 9.4% of babies were delivered preterm (prior to 37 weeks gestation)

## Risk Factors and Outcomes by Race (Northeast Indiana)

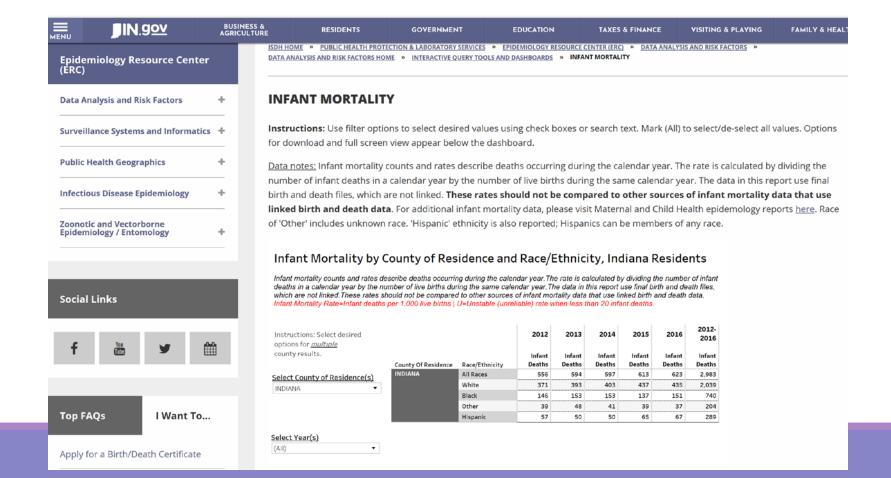


#### Neighborhood and County Demographic Data

	46806	46805	Allen County
Percentage of individuals living below the poverty line	39.3%	21.0%	15.8%
Median household income	\$27,099	\$37,168	\$49,092
Percentage of population identified as Black or African-American	50.8%	12.6%	13.8%
Percentage of population with a high school degree or equivalency	73.1%	87.4%	89.3%
Percentage of population on public health insurance	46.2%	32.9%	29.1%
Percentage of population uninsured	26.5%	15.9%	13.8%

#### ISDH Data Portal

http://www.in.gov/isdh/27470.htm



### Questions?

